0		UNKY CAT or Hatchback 22				<i>h</i>		
			J.		0		B	
			9.					
Lion Battery 37.64 V								
	Airbag	Stored gas inflator		Seat belt preten- sioner		SRS control unit		Battery low voltage
	Gas strut/Preload- ed spring	High strength zone	, 🗌	Zone requiring special attention	000	Battery pack, high voltage	2	High voltage power cable
4	High voltage com- ponent	Low voltage device that disconnects high voltage	9					
						i		
This overv	iew shows the maxim	um range of equipment of the	vehicle.		ID No. W-ORA-ES		Version N	o. Page No





1. Identification / recognition



LACK OF ENGINE NOISE DOES NOT MEAN VEHICLE IS OFF. SILENT MOVEMENT OR INSTANT RESTART CAPABILITY EXISTS UNTIL VEHICLE IS FULLY SHUT DOWN. WEAR APPROPRIATE PPE.

Front car logos position



Rear car logos position

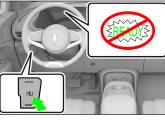


2. Immobilisation / stabilisation / lifting


Immobilise and stabilise the vehicle







Lifting points



Apply parking brake;

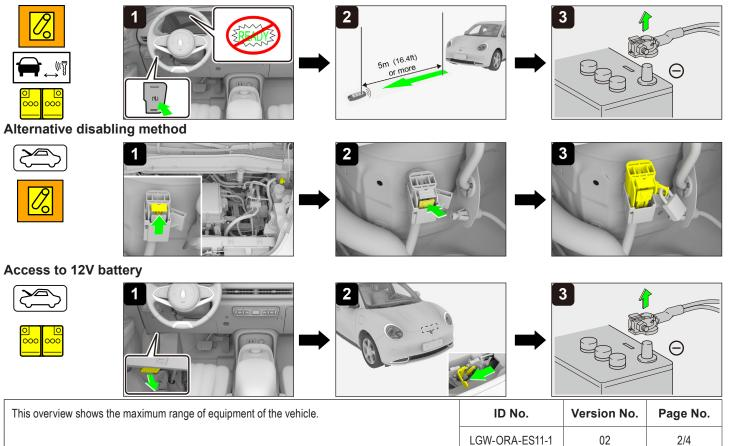
Press "P" button;

- Shut power off.

Jacking points Support position

3. Disable direct hazards / safety regulations

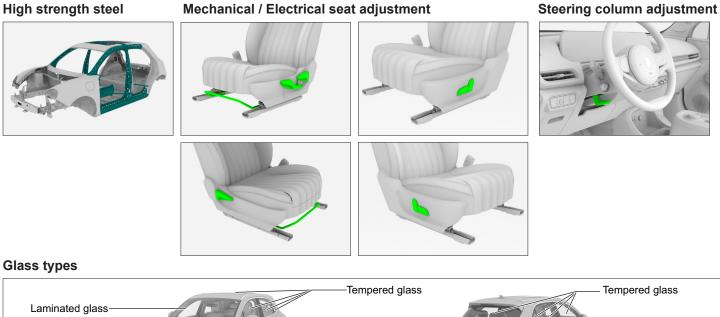
Main disabling method

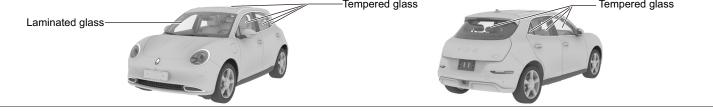






4. Access to the occupants





5. Stored energy / liquids / gases / solids

		12 V
o o Li-ion ── ──	 >>>>>>>>>>>>>>>>>>>>>>>>>>>>>>>>>	337.64 V
*		470±10 g

6. In case of fire



If it is difficult to apply copious amounts of water to the high voltage battery, it is recommended to allow the high voltage battery to burn itself out.





This overview shows the maximum range of equipment of the vehicle.	ID No.	Version No.	Page No.	
	LGW-ORA-ES11-1	02	3/4	



7.In case of submersion

Proper personal protective equipment should be worn when handling any flooded vehicle. Pull the vehicle out of water as much as possible, immobilise the vehicle and disable the vehicle before starting any operation (see chapter 3).

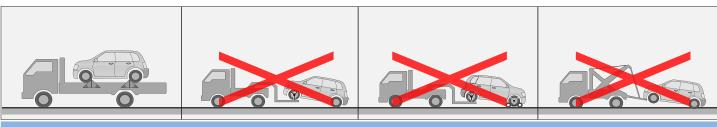
Tilt the vehicle to one side to allow water to drain out of the vehicle.

8. Towing / transportation / storage

Location front hook

Location rear hook





9. Important additional information



Driver's seat has a far side airbag in addition to the side airbag. Location of far side airbag is shown in the

mark 9. on page 1.

10. Explanation of pictograms used

Pictogram	Designation	
	Remove smart key	
	Bonnet	
	Use thermal Infrared camera	
	General warning sign	

Pictogram	Designation
	Flammable
	Explosive
	Corrosives
*	Air-conditioning component

Pictogram	Designation	
	Hazardous to the human health	
	Use water to extinguish the fire	
4	Warning, Electricity	

This overview shows the maximum range of equipment of the vehicle.	ID No.	Version No.	Page No.	
	LGW-ORA-ES11-1	02	4/4	